— Update Automatically —

Android[™] Apple[®]

- Open the Supra TRACcess eKEY app and eKEY will attempt to update.
- Enable Automatic Update in Settings (enabled by default) and eKEY will attempt to update overnight.

Note: Some Apple devices will only update overnight if the TRACcess eKEY app is a frequently used app.

- 3. Select **Update Key** then **Wireless Update**, and eKEY will attempt to update.
- 4. Select **Update Key** then **Emergency Update Code**, then enter your code.

Note: The number of emergency update codes (EUCs) that can be consecutively requested is limited by your TRACcess administrator. If your limit is reached, you must use a cellular or Wi-Fi data connection to update your Supra TRACcess eKEY app and reset your EUC limit.

1. Open the app

Note: An active cellular or Wi-Fi® data connection is required.







— Update Automatically —

Android Apple

- 1. Open the Supra TRACcess eKEY app and eKEY will attempt to update.
- Enable Automatic Update in Settings (enabled by default) and eKEY will attempt to update overnight.

Note: Some Apple devices will only update overnight if the TRACcess eKEY app is a frequently used app.

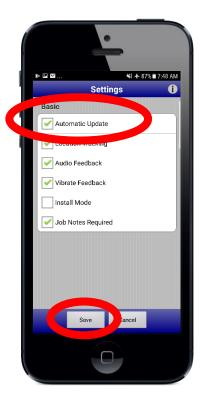
- 3. Select **Update Key** then **Wireless Update**, and eKEY will attempt to update.
- 4. Select **Update Key** then **Emergency Update Code**, then enter your code.

Note: The number of emergency update codes (EUCs) that can be consecutively requested is limited by your TRACcess administrator. If your limit is reached, you must use a cellular or Wi-Fi data connection to update your Supra TRACcess eKEY app and reset your EUC limit.

2. Enable Automatic Update

Note: An active cellular or Wi-Fi data connection is required.







— Update Manually —

Android Apple

- 1. Open the Supra TRACcess eKEY app and eKEY will attempt to update.
- 2. Enable **Automatic Update** in **Settings** (enabled by default) and eKEY will attempt to update overnight.

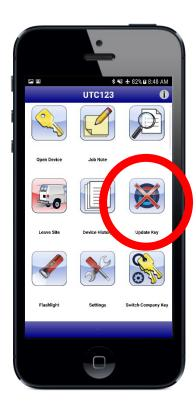
Note: Some Apple devices will only update overnight if the TRACcess eKEY app is a frequently used app.

- 3. Select **Update Key** then **Wireless Update**, and eKEY will attempt to update.
- 4. Select **Update Key** then **Emergency Update Code**, then enter your code.

Note: The number of emergency update codes (EUCs) that can be consecutively requested is limited by your TRACcess administrator. If your limit is reached, you must use a cellular or Wi-Fi data connection to update your Supra TRACcess eKEY app and reset your EUC limit.

3. Select Update Key then Wireless Update

Note: An active cellular or Wi-Fi data connection is required.







— Update by Emergency Update Code —

Android Apple

- 1. Open the Supra TRACcess eKEY app and eKEY will attempt to update.
- Enable Automatic Update in Settings (enabled by default) and eKEY will attempt to update overnight.

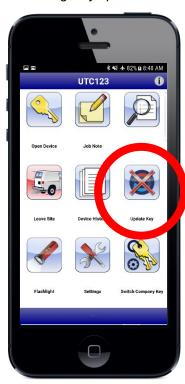
Note: Some Apple devices will only update overnight if the TRACcess eKEY app is a frequently used app.

- 3. Select **Update Key** then **Wireless Update**, and eKEY will attempt to update.
- 4. Select **Update Key** then **Emergency Update Code**, then enter your code.

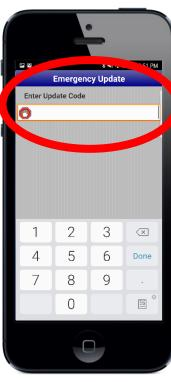
Note: The number of emergency update codes (EUCs) that can be consecutively requested is limited by your TRACcess administrator. If your limit is reached, you must use a cellular or Wi-Fi data connection to update your Supra TRACcess eKEY app and reset your EUC limit.

3. Select **Update Key** then **Emergency Update Code**, then enter your code

Note: Active keyholders can contact their TRACcess administrator for an emergency update code.









For the latest information, visit us at www.traccessmanager.com.

